

page 1 of 5

date 11/12/2007

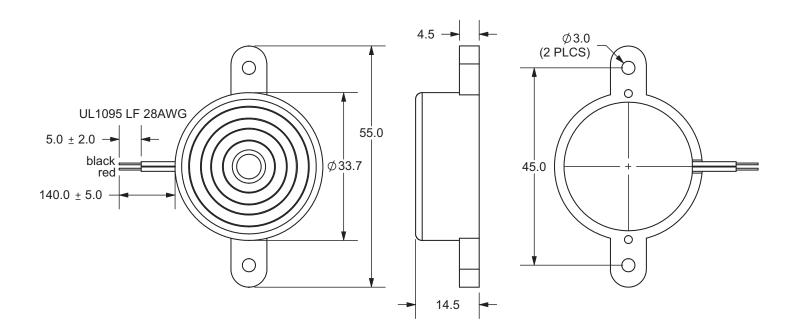
PART NUMBER: CPE-270H DESCRIPTION: piezo audio indicators

# **SPECIFICATIONS**

operating frequency	$3.5 \pm 0.5 \text{ KHz}$		
operating voltage range	8 ~ 18 V DC		
current consumption	12 mA max.	at 12 V DC	
sound pressure level	96 db min.	at 30 cm/12 V DC	
rated voltage	12 V DC		
tone	continuous		
operating tempurature	-30 ~ +85° C		
storage tempurature	-40 ~ +95° C		
dimensions	Ø33.7 x H14.5 mm		
weight	7.0 g max.		
material	ABS UL-94 1/16" high heat (black)		
terminal	wire type		
RoHS	yes		

### **APPEARANCE DRAWING**

tolerance: ±0.5 units: mm



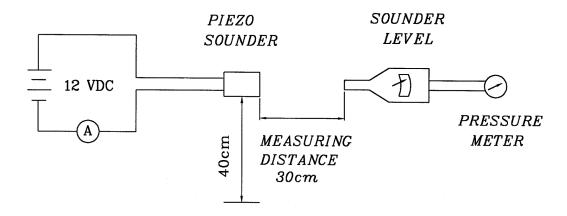


page 2 of 5

date 11/12/2007

PART NUMBER: CPE-270H DESCRIPTION: piezo audio indicators

#### **MEASUREMENT METHOD**

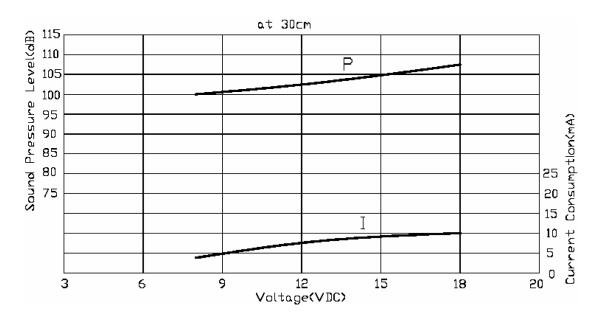


S.P.L. Measuring Circuit

Mic: RION S.P.L. meter UC30 or equivalent

S.G.: Hewlett Packard 33120A function gernerator or equivalent

#### **CURRENT CONSUMPTION/SOUND PRESSURE LEVEL**





page 3 of 5

date 11/12/2007

PART NUMBER: CPE-270H DESCRIPTION: piezo audio indicators

### **MECHANICAL CHARACTERISTICS**

item	test condition		evaluation standard
solderability	Stripped wires are	immersed in rosin for	90% min. of the lead terminals
	5 seconds and the	n immersed in solder bath	will be wet with solder
	of 270 ±5°C for 3 :	±1 seconds.	(except the edge of the terminal).
lead wire pull strength	The pull force shal	I be applied to lead wire:	
	Horizontal	3.0N for 30 seconds	No damage or cutting off.
	Vertical	2.0N for 30 seconds	
vibration	The buzzer shall b	e measured after applying	The value of oscillation
	a vibration amplitude of 1.5 mm with 10 to		frequency/current consumption
	55 Hz band of vibration frequency to each of		should be ±10% of the initial
	the 3 perpendicular directions for 2 hours.		measurements. The SPL should
drop test	The part will be dropped from a height of		be within ±10dB compared with
	75 cm onto a 40 mm thick wooden board 3		the initial measurement.
	times in 3 axes (X, Y, Z) for a total of 9 drops.		

### **ENVIRONMENT TEST**

item	test condition	evaluation standard	
high temp. test	After being placed in a chamber at +95°C for 240 hours.		
low temp. test	After being placed in a chamber at -40°C for 240 hours.		
humidity test	After being placed in a chamber at +40°C and 90±5% relative humidity for 240 hours.		
temp. cycle test	The part shall be subjected to 5 cycles. One cycle will consist of:  +95°C  +25°C  +25°C  -40°C  0.5hr 0.5hr 0.25  3hours	The buzzer will be measured after being placed at +25°C for 4 hours. The value of the oscillation frequency/current consumption should be ±10% compared to the initial measurements. The SPL should be within ±10dB compared to the initial measurements.	



page 4 of 5

date 11/12/2007

PART NUMBER: CPE-270H DESCRIPTION: piezo audio indicators

### **RELIABILITY TEST**

item	test condition	evaluation standard
operating (life test)	Continuous life test:	The buzzer will be measured after
	The part will be subjected to 48 hours of	being placed at +25°C for 4
	continuous operation at +70°C with rated	hours. The value of the
	voltage applied.	oscillation frequency/current
	•	consumption should be ±10%
	2. Intermittent life test:	compared to the initial
	A duty cycle of 1 minute on, 1 minutes off, a	measurements. The SPL should
	minimum of 5,000 times at room temp	be within ±10dB compared to
	(+25 ±2°C) with rated voltage applied.	the initial measurements.

### **TEST CONDITIONS**

standard test condition	a) tempurature: +5 ~ +35°C	b) humidity: 45 - 85%	c) pressure: 860-1060 mbar
judgement test condition	a) tempurature: +25 ±2°C	b) humidity: 60 - 70%	c) pressure: 860-1060 mbar



page 5 of 5

date 11/12/2007

**DESCRIPTION:** piezo audio indicators PART NUMBER: CPE-270H

## **PACKAGING**

